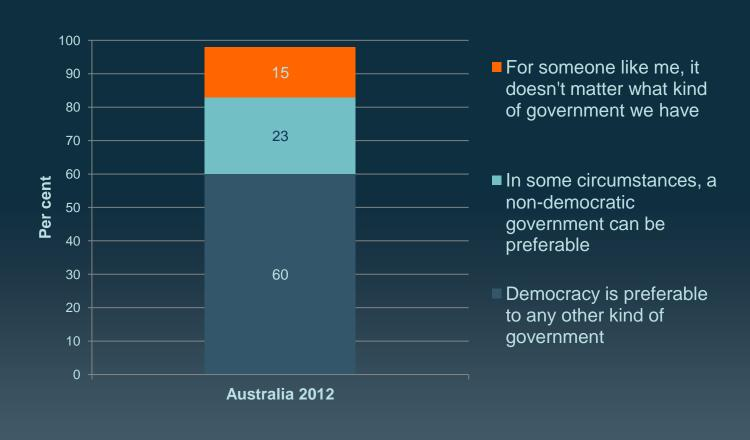


# Democracy, millennials and political discourse ALEX OLIVER RESEARCH FELLOW

June 2013

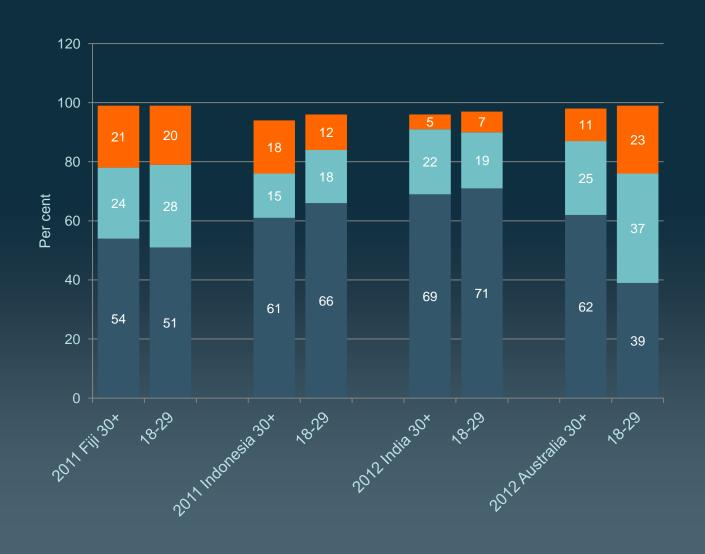


## Lowy Institute Poll 2012 – views on democracy - all Australians





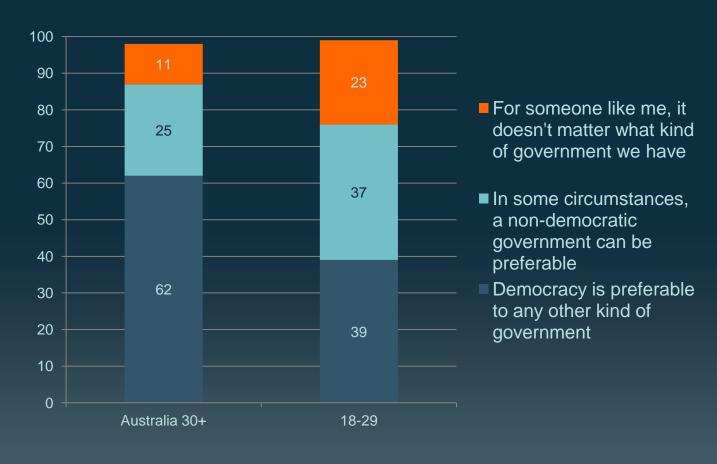
## Lowy Institute Polls in other countries – views on democracy



- For someone like me, it doesn't matter what kind of government we have
- In some circumstances, a non-democratic government can be preferable
- Democracy is preferable to any other kind of government



## 2012: 18-29s vs the rest





## Millennials (Gen Y)

#### **PEW definitions:**

Gen Y - 1977-1990

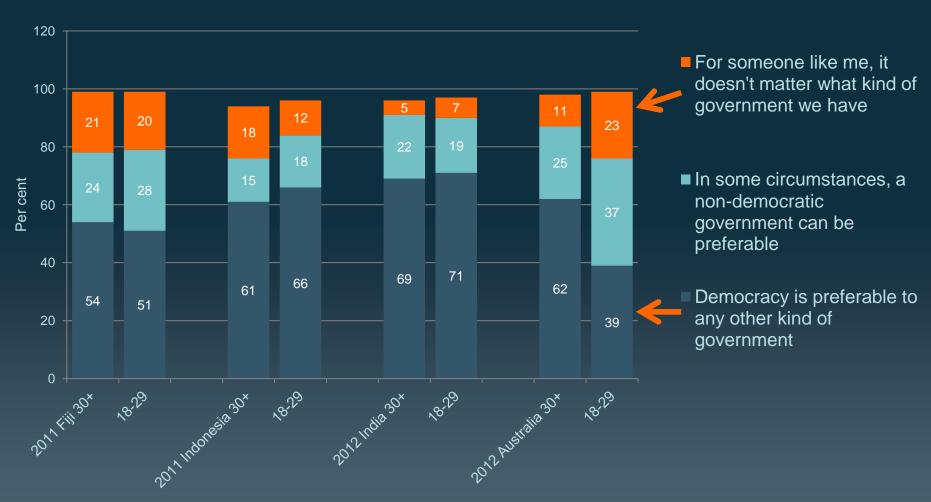
Gen X - 1965-1976

Baby boomers - 1946-1964

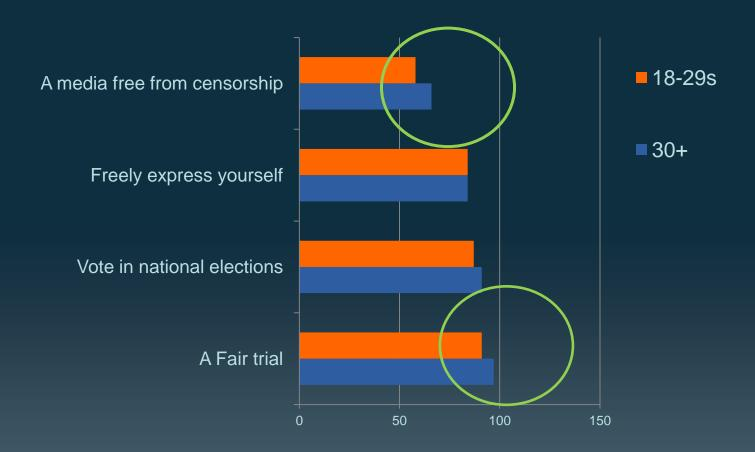
Silent generation - 1937-1945



### 2011-2012 Polls: 18-29s vs the rest







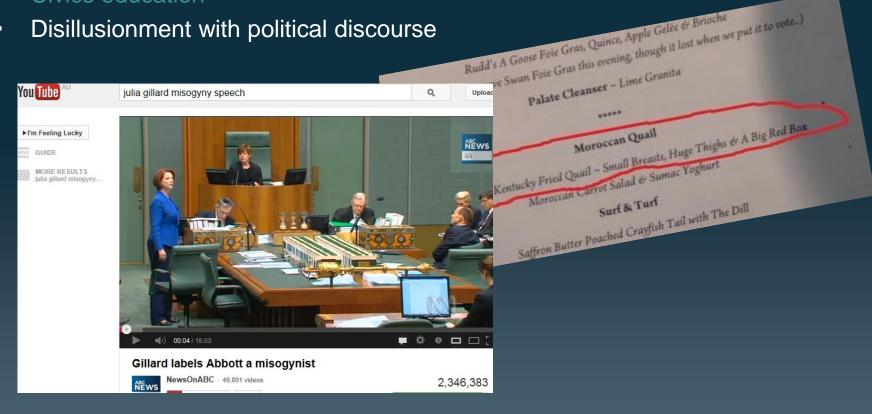
Lowy Institute Poll 2012: 'strongly agree' important right in Australia



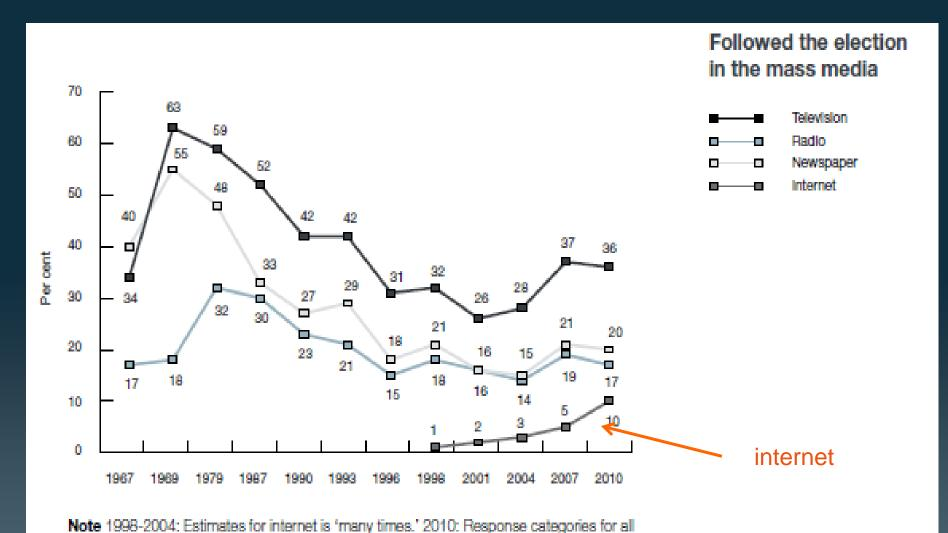
Civics education



- Civics education
- Disillusionment with political discourse •





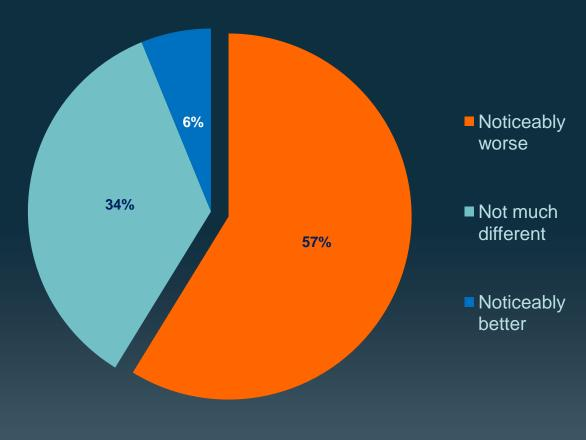


media are 'a good deal'.



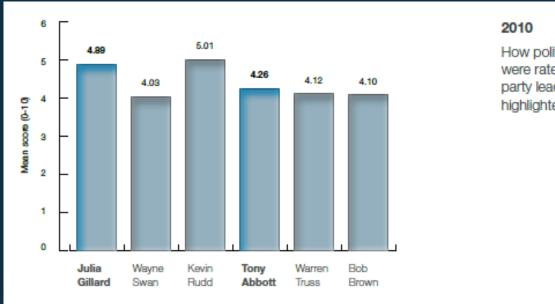
### Tone of the political debate - 2013

Thinking now about the tone of political debate in Australia at the present time: would you say it is noticeably better now than it has usually been in the past; not much different now from how it has usually been in the past, or it is noticeably worse now than it



Source: Citizens' Agenda, National Survey of Voters Centre for Advancing Journalism, May 2013

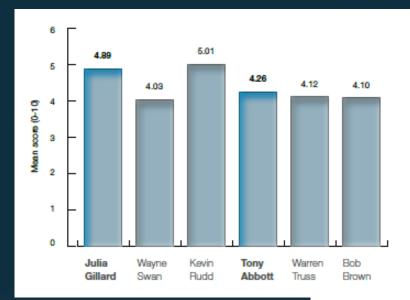
#### LOWY INSTITUTE FOR INTERNATIONAL POLICY



How politicians were rated (main party leaders are highlighted)

Question: "We would like to know your feelings about the party leaders you hear about in the news today. We would like you to show your feelings by rating them 0 to 10. You may use any number from 0 to 10. 10 is the highest rating for people you feel very favourable about, and 0 is the lowest rating for people you feel very strongly against"

## LOWY INSTITUTE

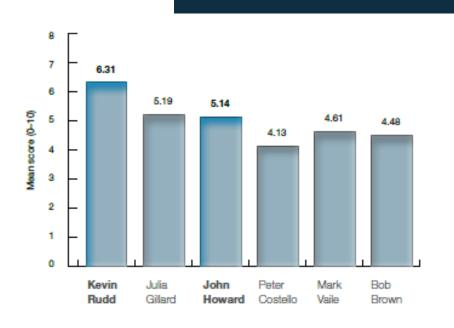


#### 2010

How politicians were rated (main party leaders are highlighted)

#### 2007

How politicians were rated (main party leaders are highlighted)





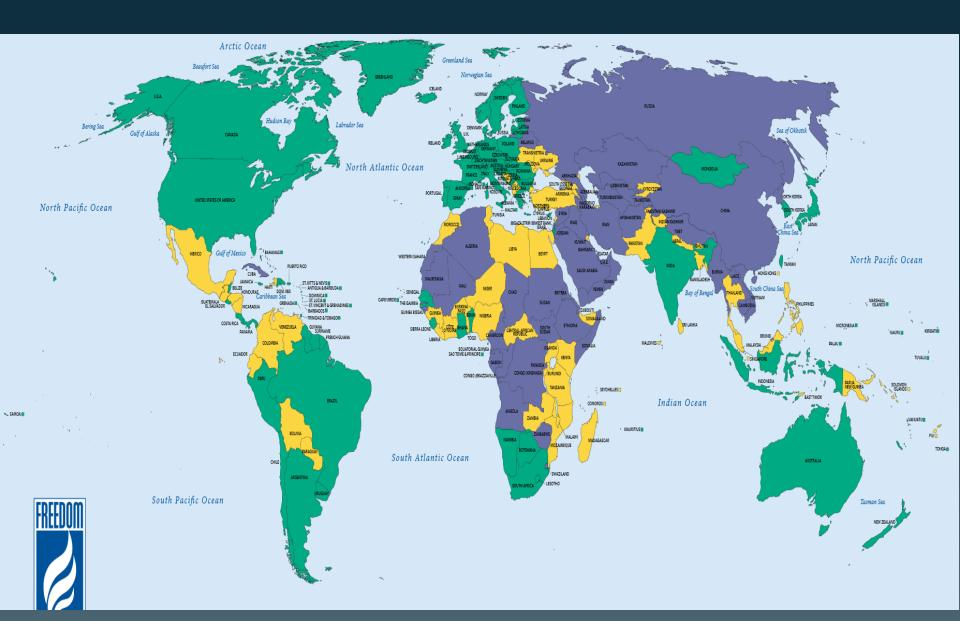
- Civics education
- Disillusionment with political discourse
- "democracy the victim of its own success"?



## **Global Trends in Freedom**

Year Under	Free Countries		Partly Free Countries		Not Free Countries	
Review	Number	Percentage	Number	Percentage	Number	Percentage
2012	90	46	58	30	47	24
2002	89	46	55	29	48	25
1992	75	40	73	39	38	21
1982	54	33	47	28	64	39
1972	44	29	38	25	69	46

## LOWY INSTITUTE





- Civics education
- Disillusionment with political discourse
- "democracy the victim of its own success"?
- Capitalism and consumerism



- Civics education
- Disillusionment with political discourse
- "Democracy the victim of its own success"?
- Capitalism and consumerism
- Gen-Y / millennials: other preoccupations



## Y-Gen, "millennials", "Why worry" generation

A generation of "entitled whiners who have been spoiled by parents who overstoked their self-esteem, teachers who granted undeserved A's and sports coaches who bestowed trophies on any player who showed up ... with a seemingly inexhaustible well of positive self –regard"

## LOWY INSTITUTE

"we live in a world where losing your phone is more dramatic than losing your virginity VOTE"

(with apologies to Jeffree Starr, 2012, 1,120 million facebook 'likes')



Jiszelle Ben'et I know. You can replace a phone but not your hymen.



- Civics education
- Disillusionment with political discourse
- "democracy the victim of its own success"?
- Capitalism and consumerism
- Gen-Y / millennials: other preoccupations
- "China is a society and a state that functions without democracy, so is it bad?"



Year 10 students	% saying 'very important'		
Taking part in activities to protect the environment	31%		
Taking part in activities promoting human rights	25%		
Learning about political issues in the newspaper, radio, TV [etc]	18%		
Supporting a political party	10%		
Discussing politics	6%		

Source: Australian Curriculum Assessment and Reporting Authority, 2010,



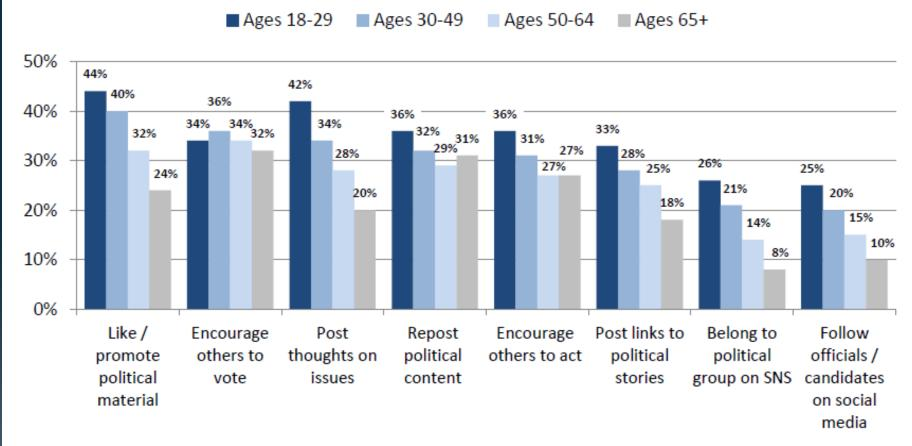
## Social media and political engagement

	Total users	
Facebook	11.5 m	
YouTube	11 m	
Blogspot	3.7 m	
Twitter	2.2 m	
Tumblr	2.9 m	
Instagram	1.1-1.5 m	

Sources: Margin Media, Australian internet and social media statistics, May 2013; and AEC's report on Social Media, Youth Participation and Australian Elections

## Younger social media users are more likely to use the tools for civic activities

% of users of social networking sites or Twitter who use social media these ways



**Source:** Pew Research Center's Internet & American Life Project Civic Engagement Survey, conducted July 16-August 7, 2012 on landline and cell phones and in English and Spanish. N for social media users ages 18-29=323. N for social media users ages 30-49=388. N for social media users ages 50-64=323. N for social media users ages 65+=167.



"No one pretends that democracy is perfect or all-wise. Indeed, it has been said that democracy is the worst form of Government except all those other forms that have been tried from time to time; but there is the broad feeling in our country that the people should rule, continuously rule, and that public opinion, expressed by all constitutional means, should shape, guide, and control the actions of Ministers who are their servants and not their masters."

Winston Churchill, 11 November 1947

## LOWY INSTITUTE

FOR INTERNATIONAL POLICY